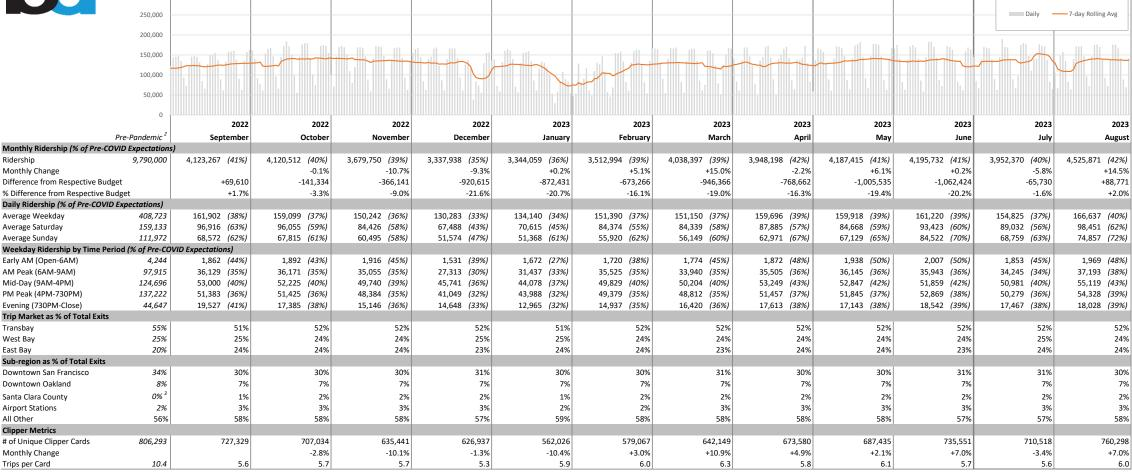
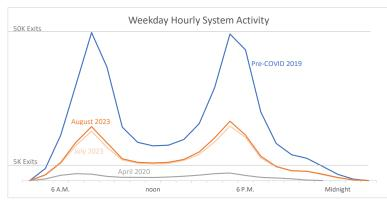
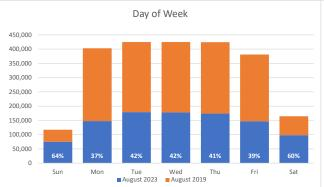
BART

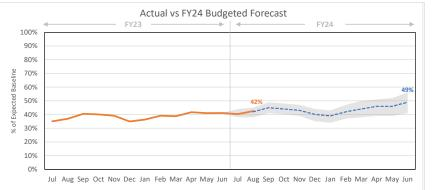
300,000

Monthly Ridership Report August and Trailing 12-months¹









Notes:

- 1. May through August 2023 ridership is preliminary and unaudited.
- 2. Pre-pandemic metrics provided as a generalized baseline. Calculated from 2019 calendar year ridership.
- 3. South Bay stations of Milpitas and Berryessa not included in 2019 pre-pandemic, as stations were not open.