BART Police 1020 Internal Affairs

This report contains statistical data compiled by the BART Police Office of Internal Affairs, addressing the number and nature of misconduct allegations resulting from Citizen Complaints and Administrative Investigations. Additionally, report enumerates use of force statistics.

Annual Report

Internal Affairs Overview

The BART Police Office of Internal Affairs received 87 complaints from citizens with regards to police conduct during 2020.

- Of the 87 complaints, 53 were reported and investigated as Formal Citizen Complaints.
- An additional 24 complaints were reported as Informal Citizen Complaints and were addressed through Supervisory Referrals.

There were 10 Administrative Investigations initiated by the Office of Internal Affairs.

Total Incidents:

Incident Type	Count	Percent of Total
Formal Citizen Complaints	53	60.92%
Informal Citizen Complaints	24	27.59%
Administrative Investigations	10	11.49%
TOTAL	87	

The 53 Formal Citizen Complaints contained allegations against 64 officers. Of these officers, 14 were named in more than one complaint.

Complaints received by individual officers:

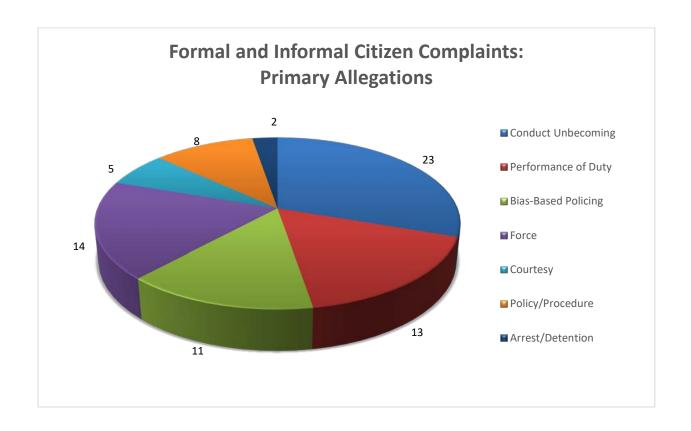
Complaints per Officer	Number of Officers
1 Complaint	50
2 Complaints	14

Allegations Made by Citizens:

Each incident is categorized by a primary allegation which is considered to be the most serious and/or significant allegation made against the officer. Sustained allegations are considered to be the primary allegation over non-sustained allegations.

The following data quantifies the primary allegations from citizens in 2020:

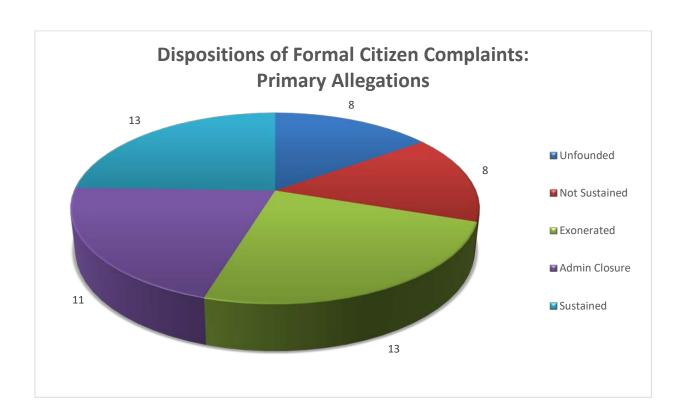
Allegation Classification *Listed in Descending Order by Count	Number of Incidents
Conduct Unbecoming	23
Force	14
Performance of Duty	13
Bias-Based Policing	11
Policy/Procedure	8
Courtesy	5
Arrest/Detention	2
Total Incidents	76



Dispositions of Formal Complaint Primary Allegations:

Dispositions are captured as the most significant "allegation" based on the hierarchy chart.

Allegation Classification	Sustained	Not Sustained	Exonerated	Unfounded	Administrative Closure	Total
Arrest/Detention			1		1	2
Bias-Based Policing		3		5	3	11
Conduct Unbecoming	4	3		2	4	13
Force	2		11	1		14
Performance of Duty	4	1	1		3	9
Policy/Procedure	3	1				4
Total	13	8	13	8	11	53



Dispositions of Inclusive Allegations from Citizen Complaints:

*Some incidents may contain more than one allegation for each officer.

Allegation Classifications	Finding	Count
Arrest/Detention	Exonerated	22
	Unfounded	1
	Not Sustained	1
	Sustained	3
	Total	27
Bias-Based Policing	Unfounded	15
	Not Sustained	7
	Exonerated	1
	Total	23
Conduct Unbecoming	Exonerated	13
	Unfounded	11
	Not Sustained	5
	Sustained	5
	Supervisor Referral	17
	Administratively Closed	1
	Total	52
Courtesy	Exonerated	1
•	Not Sustained	1
	Supervisor Referral	6
	Total	8
Force	Exonerated	28
	Unfounded	2
	Sustained	3
	Total	33
Performance of Duty	Exonerated	11
	Unfounded	5
	Sustained	5
	Not Sustained	3
	Supervisor Referral	7
	Total	31
Policy/Procedure	Exonerated	1
	Sustained	2
	Supervisor Referral	4
	Total	7

<u>Dispositions of Inclusive Allegations from Citizen Complaints:</u>

*Some incidents may contain more than one allegation for each officer.

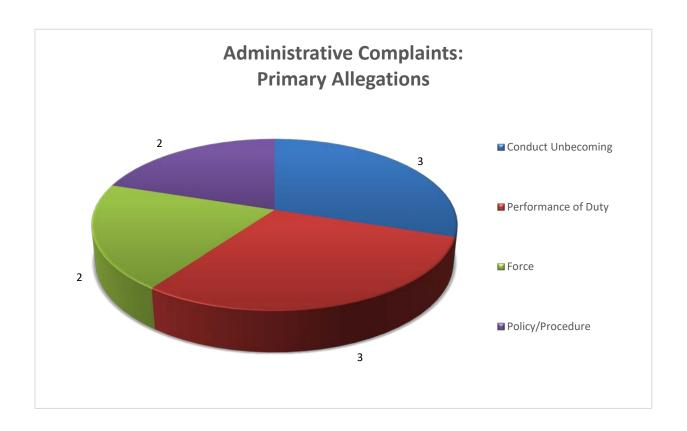
Allegation Classifications	Finding	Count
Supervision	Unfounded	1
	Total	1
Criminal Conduct	Not Sustained	1
	Total	1
Search or Seizure	Exonerated	4
	Total	4

Administrative Investigations:

Each incident is categorized by a primary allegation which is considered to be the most serious and/or significant allegation made against the officer. Sustained allegations are considered to be the primary allegation over non-sustained allegations.

* Service Review: When a citizen/employee raises a concern pertaining to the global practice throughout the Department such as Department policy, procedure and/or tactics.

Allegation Classification *Listed in Descending Order by Count	Number of Incidents
Conduct Unbecoming	3
Performance of Duty	3
Policy/Procedure	2
Force	2
Total Incidents	10

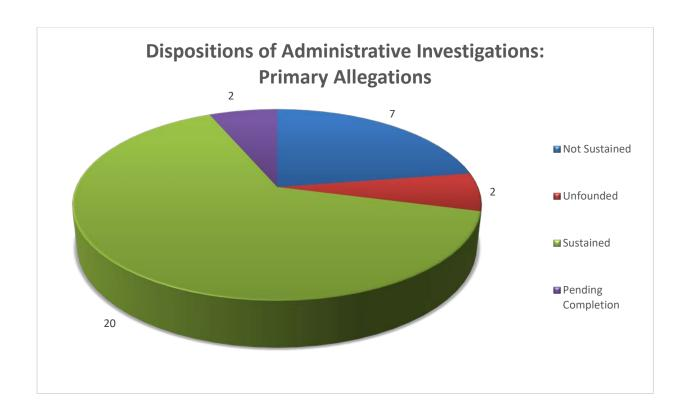


<u>Dispositions of Administrative Allegations</u>:

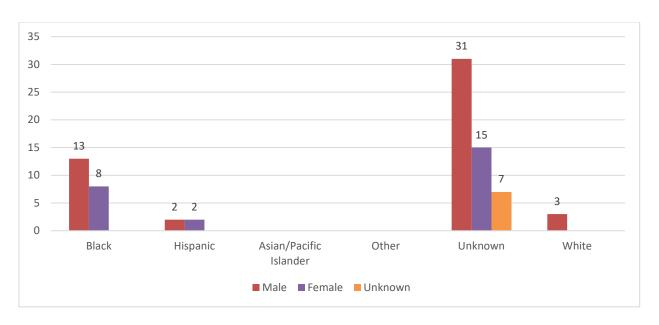
Dispositions are captured as the most significant "allegation" based on the hierarchy chart.

Allegation Classification	Not Sustained	Sustained	Unfounded	Pending Completion	Total
Arrest or Detention	1				1
Bias Based Policing			1		2
Conduct Unbecoming an Officer	1	6			7
Force	1	1		2	4
Performance of Duty	2	3	1		6
Policy/Procedure	2	10			12
Total	7	20	2	2	32

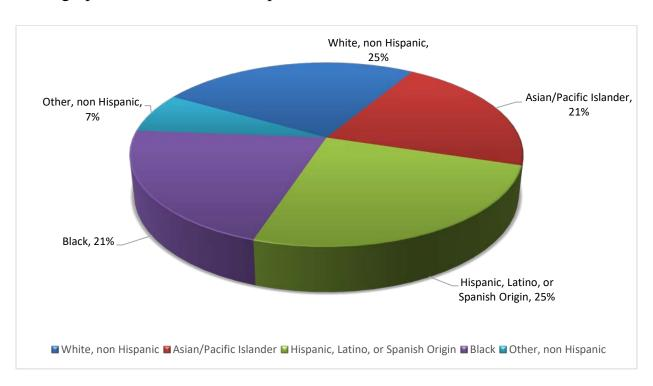
As of 12/31/21, there is one active administrative investigations which was initiated in 2020.



Citizen Demographics for Formal and Informal Complaints:

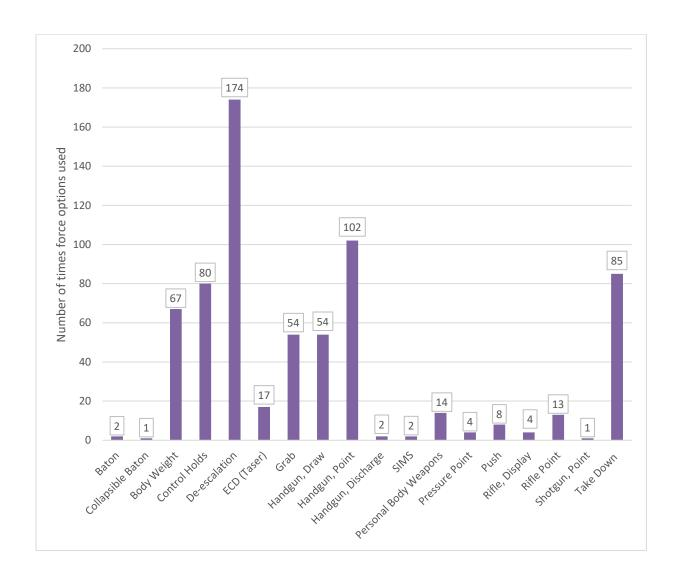


Demographics of BART Ridership:



^{*}Data taken from 2020 BART Customer Satisfaction Study, (survey is updated every two years).

Use of Force



There was a total of 190 reportable use of force incidents (as defined in Policy 300) in 2020 and 68,958 total calls for service/incidents, meaning that officers used force in fewer than 0.275% of all calls for service/incidents during the year. The sum of the graph totals more than 190 incidents because some incidents may involve more than one type of force.