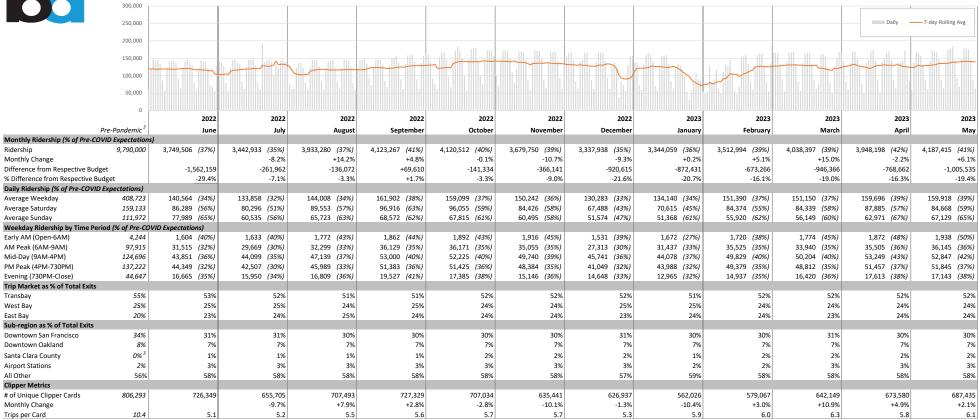
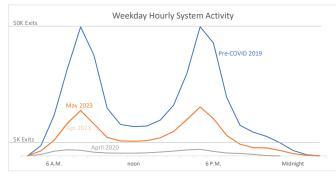
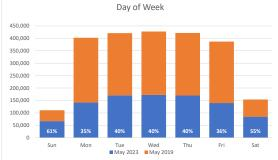
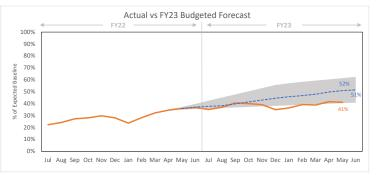
## BART

## Monthly Ridership Report May and Trailing 12-months<sup>1</sup>









## Notes:

- 1. December through May FY23 ridership is preliminary and unaudited.
- 2. Pre-pandemic metrics provided as a generalized baseline. Calculated from 2019 calendar year ridership.
- 3. South Bay stations of Milpitas and Berryessa not included in 2019 pre-pandemic, as stations were not open.