

SYMBOL MANUAL



June 7, 1971

Mr. B. R. Stokes General Manager Bay Area Rapid Transit District 800 Madison Street Oakland, California 94607

Re: BART Symbol Manual

Dear Mr. Stokes:

In accordance with our contract we are pleased to transmit to you a detailed manual covering present and possible future uses of the adopted BART symbol -- the lower case <u>ba</u>.

In final design, the lower case <u>ba</u> with the capital letters <u>BART</u> in the upper right-hand corner represent a strong new symbol which will certainly become an internationally known and respected transit mark.

We suggest that you make widespread distribution of this manual, both within your organization and to outside agencies and individuals who might have reason to apply the mark. Because of the precision of the overlapping \underline{b} and \underline{a} and because of the need for the mark to be placed in a rectangle in certain applications, we strongly suggest that you exercise great control over all mark applications, both hardware and non-hardware.

It has been a pleasure to refine such a strong new transit symbol.

Very truly yours,

SUNDBERG-FERAR, INC.

Carl W. Sundberg President

cc: G. L. McDonald cc: R. A. Heck

/dh

PURPOSE

The purpose of this manual is to set forth a system for the use of the BART System Symbol. It is important that the Bay Area Rapid Transit District project a consistent image to the public it serves. For this to take place all those persons employing the symbol must follow and reinforce the directions set forth in this manual.

THE BART SYSTEM LOGO & SYMBOL

The BART mark, be it in color or in black and white, must be well-delineated, bold and unambiguous to the reader, viewer or patron.

The mark's principal function is to serve the general public by identifying District staff, equipment and facilities of interest to the general public.

Wherever the public needs no reminding of the District's presence (e.g., station interiors), the mark is superfluous, obtrusive and undesirable.

The mark should not be in close proximity to other graphics.

THE SYMBOL	Page	
 A. Two color against white B. Two color against other than white C. One color usage D. Alternate one color usage E. Special tool stamp usage F. Incorrect usage 	1 2 3 4 5	
COLOR STANDARDS		
REPRODUCTION ART		
A. Grid scale symbolB. Grid scale symbol with background shapeC. Color separation of symbol	1 2 3	
STATIONERY AND FORMS		
 A. Symbol and type relationship B. Stationery C. Typists guide to stationery D. Envelope and calling card E. Examples of typical forms F. News release G. Seal H. Poster and map application I. Map application 	1 2 3 4 5-6 7 8 9	

SIGNAG	E	Page
	Station identification (minor sign) Combined use Building identification	1 2 3
VEHICI	LE IDENTIFICATION	
•	Car and truck Transit car	1 2
UNIFO	RM IDENTIFICATION	
	Patch Badge Hard hat	1 2 3

TWO COLOR SYMBOL

The symbol for the Bay Area Rapid Transit District as illustrated above is designed to be used in two colors on a white background, or in black on a white background. If used on any color other than white, then it should be used in the controlled white shape as shown on page #2 of this section.

EXCEPTION

The two color symbol may, in special cases such as the transit car or identification badges, be used on a silver background without the background shape.



TWO COLORS ON OTHER THAN WHITE

Whenever the symbol is used against any color other than white, the white background shape should be used as illustrated to separate the symbol from background color. Use of the shape is also recommended in signage or display applications where the symbol is suspended in space.


ONE COLOR USAGE

The symbol may be reproduced in black and white on a white background in which case the "a" or lighter area is reproduced in a 55% tone of black. When used on any other than white background the white shape, as illustrated in this section of this manual on page #2, should be used.




ALTERNATE ONE COLOR USAGE

The symbol may be used as shown with the "a" being reproduced in outline instead of the 55% tone of grey. This version is not preferred.



TOOL IDENTIFICATION

In applications where the symbol must be stamped into metal for identification purposes such as tool stamps it may be used in the form shown. This is the only way in which the symbol may be used in outline form.



INCORRECT USAGE

The examples illustrated show forms in which the symbol should not be used.

- Two color symbol on other than white background without background shape.
- 2. Entire symbol reproduced in outline. The only exception is the tool stamp.
- 3. Entire symbol reproduced in one solid color.
- 4. Colors reversed.
- 5. Combination of outline and color.

Circulate

BAY AREA RAPID TRANSIT DISTRICT 814 Mission Street, San Francisco, California

JEB to Keep

MEMORANDUM

August 9, 1971

To:

Assistant General Manager-Administration

Assistant General Manager-Operations and Engineering Assistant General Manager-Planning and Public Service

Department Heads

From:

General Manager

Subject: Logo Manual

Attached is your copy of the Sundberg-Ferar Logo Manual.

Effective immediately, it is to dictate whatever use you make of the symbol adopted by the Board of Directors. It is critical to the success of the mark that the manual be adhered to in every instance.

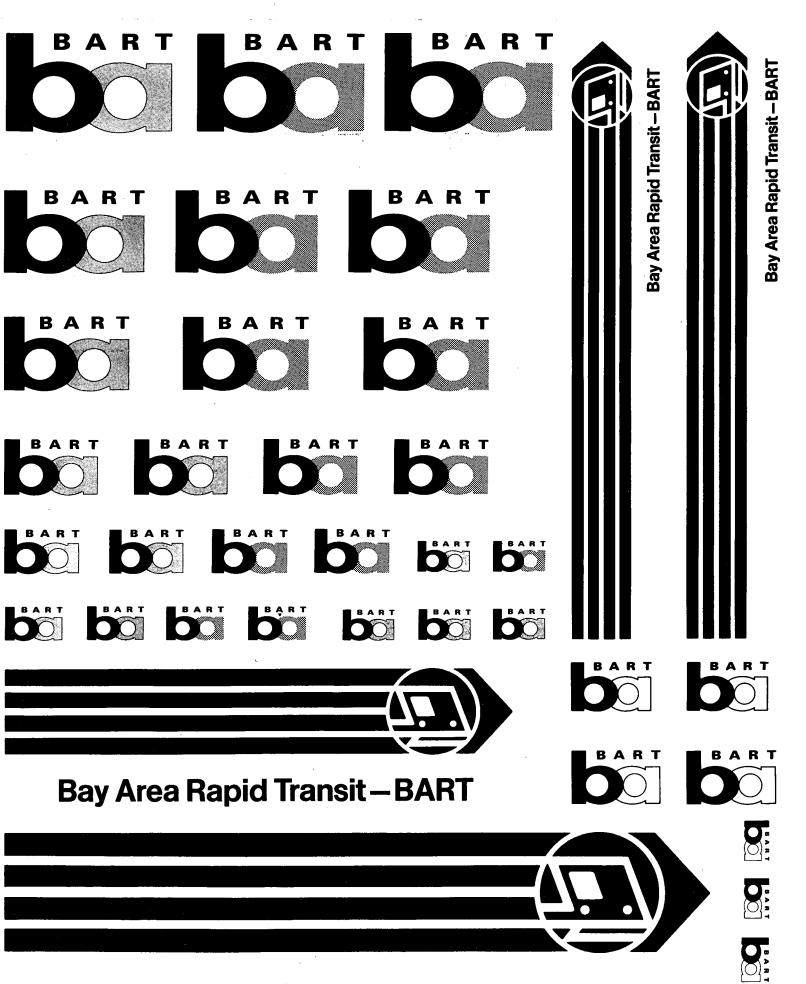
I am transmitting a copy of the Logo Manual to all of the governmental agencies with an interest in BART design, so you can expect these people to be aware of our desires in this regard.

In order that we maintain strict control within our own organization, I am appointing W. R. McCutchen, our Chief of Design, to approve any and all hardware applications of the mark. I am appointing G. L. McDonald, Director of Public Relations, to approve any and all non-hardware applications of the mark.

Please discuss your particular problems with these two people.

B. R. Stokes

BRS:ht



Bay Area Rapid Transit—BART



BAY AREA RAPID TRANSIT DISTRICT 800 Madison Street Oakland, California 94607 Telephone 465-4100

Bernaul V

May 31, 1972

GEORGE M. SILLIMAN

PRESIDENT

To:

BART Logo Manual Recipients

WILLIAM H. CHESTER

From:

W. R. McCutchen, Chief of Design

VICE PRESIDENT

Subject:

BART Color Standards

B. R. STOKES

GENERAL MANAGER

Wherever the color standard reference number 14na of Container Corporation of America's Color Harmony Manual is specified in the BART Symbol Manual, the following two reference numbers of other manufacturers are considered equivalent:

ALAMEDA COUNTY ARNOLD C. ANDERSON

RICHARD O. CLARK

H. R. LANGE

DIRECTORS

GEORGE M. SILLIMAN

CONTRA COSTA

COUNTY

NELLO J. BIANCO

JAMES P. DOHERTY

DANIEL C. HELIX

JOSEPH S. SILVA

Plochere #723

Glidden #A-211-D

Wherever the color standard reference number 132pn is specified in the BART Symbol Manual, the following reference numbers are considered equivalent:

Plochere #657

Pantone #296

SAN FRANCISCO COUNTY

FRANK N. ALIOTO

WILLIAM C. BLAKE

WILLIAM H. CHESTER

WILLIAM M. REEDY

WRMcC:bg

cc: L. B. Ferolie

T. B. Maule (PBTB)











COLOR STANDARD

The color reference numbers below refer to the Container Corporation of America Color Harmony Manual.

Container Corporation of America 645 North Michigan Avenue Chicago, Illinois 60611



All applications other than stationery and printed forms

13 1/2 pn

Stationery and printed forms

Black

In all instances the lower case "b" and "BART" will be the same color.

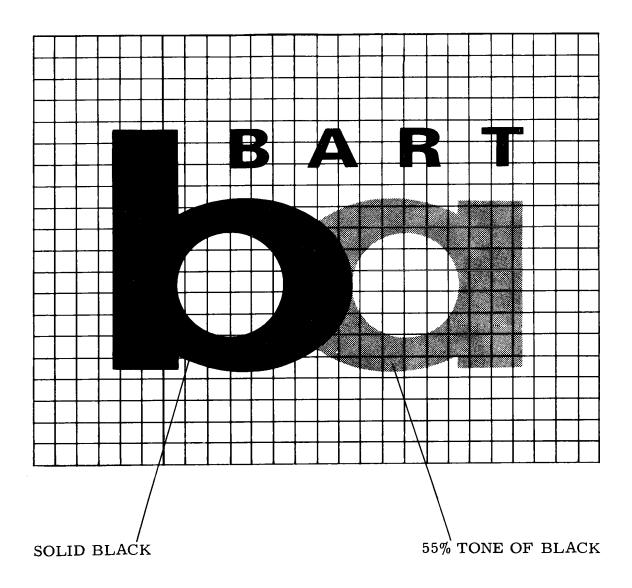


In all applications other than black and white


14 na

In special applications, such as building plaques, the symbol may be reproduced in bronze or aluminum. The "b" and "BART" being bright finish and the "a" in brushed finish.

GRID SCALE WITH SYMBOL



GRID SCALE WITH SYMBOL AND BACKGROUND SHAPE



COLOR SEPARATION OF SYMBOL

+

\(\daggerapsis \)



 \bigoplus

•

TYPOGRAPHY

The symbol when used in conjunction with the system title and address as in stationery or any printed forms should be used as indicated on the following pages.

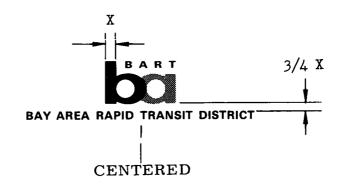
The system name is in UNIVERS #65 upper case and the address is in both upper and lower case.

SYMBOL AND TYPE RELATIONSHIPS

Illustrated are the forms in which the symbol should be used in conjunction with the system title and address.



FOR USE WITH FULL ADDRESS





FOR USE WITHOUT ADDRESS

STATIONERY LETTERHEAD



BAY AREA RAPID TRANSIT DISTRICT 800 Madison Street Oakland, California 94607 Telephone 465-4100

JAMES P. DOHERTY

PRESIDENT

GEORGE M. SILLIMAN

VICE PRESIDENT

B. R. STOKES

GENERAL MANAGER

DIRECTORS

ALAMEDA COUNTY

ARNOLD C. ANDERSON

RICHARD O. CLARK

H. R. LANGE

GEORGE M. SILLIMAN

CONTRA COSTA
COUNTY

NELLO J. BIANCO

JAMES P. DOHERTY

STANLEY T. GRYDYK

JOSEPH S. SILVA

SAN FRANCISCO COUNTY

WILLIAM C. BLAKE

WILLIAM H. CHESTER

GARLAND D. GRAVES

WILLIAM M. REEDY

TYPISTS GUIDE TO STATIONERY



BAY AREA RAPID TRANSIT DISTRICT 800 Madison Street Oakland, California 94607 **Telephone 465-4100**

JAMES P. DOHERTY

June 7, 1971

PRESIDENT

Mr. B. R. Stokes **GEORGE M. SILLIMAN**

> General Manager VICE PRESIDENT

> > Bay Area Rapid Transit District

800 Madison Street

B. R. STOKES Oakland, California 94607

GENERAL MANAGER

BART Symbol Manual

DIRECTORS

Dear Mr. Stokes:

ALAMEDA COUNTY

In accordance with our contract we are pleased to transmit to ARNOLD C. ANDERSON

RICHARD O. CLARK

H. R. LANGE

GEORGE M. SILLIMAN

In final design, the lower case ba with the capital letters BART in the upper right-hand corner represent a strong new symbol which will certainly become an internationally known and respected transit mark.

of the adopted BART symbol -- the lower case ba.

you a detailed manual covering present and possible future uses

We suggest that you make widespread distribution of this manual,

both within your organization and to outside agencies and indi-

viduals who might have reason to apply the mark. Because of the precision of the overlapping b and a and because of the need for

the mark to be placed in a rectangle in certain applications, we strongly suggest that you exercise great control over all mark

CONTRA COSTA COUNTY

NELLO J. BIANCO

JAMES P. DOHERTY

STANLEY T. GRYDYK

JOSEPH S. SILVA

SAN FRANCISCO COUNTY

WILLIAM C. BLAKE

WILLIAM H. CHESTER

GARLAND D. GRAVES

WILLIAM M. REEDY

applications, both hardware and non-hardware.

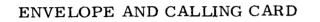
Very truly yours,

BAY AREA RAPID TRANSIT DISTRICT

John R. Thornton Director of Sales

cc: R. A. Heck

/dh






BAY AREA RAPID TRANSIT DISTRICT 800 Madison Street Oakland, California 94607 Telephone 465-4100



BAY AREA RAPID TRANSIT DISTRICT 800 Madison Street Oakland, California 94607 Telephone 465-4100

KAY SPRINGER JAYNES
PUBLIC RELATIONS ASSISTANT



EMPLOYEE NAME SOCIAL SECURITY NO. POSITION SHIP	BART BAYAREA RAPID TRA 800 Madison Street Oakland, California 946				
CC LOC PF. DATE DATE POSITION ANY HOURS AMOUNT	Telephone 465-4100	,			
	мате	ERIAL RECEIVING REPORT			
BAY AREA RAPID TRANSIT DISTRICT	Purchase Contract No. Purchase Contract 1	The date MRR No. Date prepared			
THE TIME CLAIMED IS CONNECT	Shipper's Name Supplier or Vendor	FOR Paint received from			
COMPLOYEE COMPLOYEE	Transportation Co. & Co. Delivering Corrier Railway Line Co. & Railway	il Car Number woybill No. If available			
	Condition of Shipment: Good Order Damaged Remarks: In your own words report any	d Over, Short or Damaged Report No. If OSED is required			
YIMEKEEPER 1014. 1	If receiving machineryor equipment				
SUPERVISOR PORMOTOS TOTALS	ITEM QUANTITY DE	SCRIPTION OF ITEMS ONDERED OVER SHORT DAMAGED			
	1 Many GIVE A BRIEF BUT	THOROUGH DESCRIPTION OF ITEM OR Many			
		NOTE THE SERIAL NUMBER,			
		MIGHT BE USED TO DESCRIBE			
8 A R T BAY AREA RAPID TRANSIT DISTRICT	ORIGINAL	TIE THIS ITEM IN WITH WHAT WAS			
800 Madison Street Oakland, California 94807 Telephone 465-4100	SHOW THIS NUMBER ON ALL (NYOICES.				
MAIL INVOICES IN DUPLICATE TO ABOVE ADDRESS	SHIPPING PAPERS, AND CONTAINERS PURCHASE ORDER	COMPLETE" OR			
ATTN: ACCOUNTING DIVISION CONTACT NO. ON AGREEMENT REF. BEFT. REG. NO. ACCOUNT N	NUMBER	L SHIPMENT"			
		ST ALWAYS APPEAR ON EVERY MRR			
supplier	DELIVER To 1				
i	•				
i		<u> </u>			
7ERMS F.6.6: 5.2 ovt ©	9 00072 UARCO GALLANCO CALV.	2 •			
	ORM NO. C-11				
B /	R T BAY AREA RAPID TRANSIT DISTRICT 800 Madison Street Oakland, California 94607				
NO. QUANTITY DES	Oakland, California 94607 Telephone 465-4100	ceived			
	INVOICE				
	INVOICE DATE				
		REFERENCE			
		NUMBER			
	_	INVOICE NO. (PLEASE REFER TO INV. NO. WHEN MAKING INQUIRIES)			
B A R Y BAY AREA RAPID TRANSIT DISTRICT 800 Maclison Street Oakland, California 94607 Telephone 465-4100		· · · · · · · · · · · · · · · · · · ·			
Return and Forwarding Postage Guaranteed	SCREEN STREET	GENERAL FUND			
	BART BAY AREA RAPID TRANSIT 800 Madison Street Oakland, California 94607				
	Telephone 465-4100	DATE CHECK HO.			
	PAY TO THE				
	OF OF				
	*				
	484 CALIFORNIA STREET WELLS FARGO BANK	1m002659001 581026m			
B A R T BAY AREA RAPID TRANSIT DISTRICT Sentimental and the sent and t					
Oakland, California 94807 Telephone 485-4100 Return and Forwarding Fosting Generated DATE REFERENCE AMOUNT					
1					
1					
1					
	PLEASE DETACH	THE ATTACHED CHECK			

	127	WOBBER BROTHERS	
	,	WORDER BROTHERS	
•	B A R T BAY ARE. 800 Madii Oakland,	A RAPID TRANSIT DISTRICT son Street California 94607 a 465-4100	
	, olephone		and the second s
	JOB NAME	CONTROL INFORM	JOB NO
	DATE SUBMITTED	DATE DUE	DATERETURNED
		SOURCE	CARD TYPE
Form 6003 (Rev. 4/65)			CONTROL OF THE PARTY OF THE PAR
Formerly Form C-12		BATCH CONTROL	
BAY AREA RAPID TRANSIT DISTR <u>AUTHORIZED DELEGATION TO APPROVE INVOI</u>			8
SECTION A - IDENTITY OF AUTHORIZED SIGNATURE Authority is Delegated to Approve		_ 1	
Invoices and Check Requests as follows:			
Department	Name		
Doubleson			
Position	NEWS	RELEAS	5 E
			1
SECTION B - SPECIFIC AUTHORIZATION Type of Expenditure	BAY AREA RAPID TRANSIT DIST. 800 Medison Street Oakland, Celifornia 94607 Telephone 465-4100	RICT	
	Telephone 465-4100		
Q. L. PUBLI	MCDONALD IC RELATIONS		
<u> </u>			
NOTE: APPROVALS UNDER THIS DELECATION MIST BE			
NOTE: APPROVALS UNDER THIS DELEGATION MUST BE OTHERWISE SPECIFIED, FOR ONLY INVOICE A			
OTHERWISE SPECIFIED, FOR ONLY INVOICE A SECTION C - DEPARTMENT MANAGER'S APPROVAL	Leas.		
OTHERWISE SPECIFIED, FOR ONLY INVOICE A	bö	i	
OTHERWISE SPECIFIED, FOR ONLY INVOICE A SECTION C - DEPARTMENT MANAGER'S APPROVAL	bö	i	
OTHERWISE SPECIFIED, FOR ONLY INVOICE A SECTION C - DEPARTMENT MANAGER'S APPROVAL Department or Function Effective Date Special Instructions	bâ		
Department or Function Effective Date Special Instructions 1. Fill out Sections A, B, C. 2. Define each authorization carefully. Mus. dollar limitation. Example: "Check Requirements of the content of	bö		
Department or Function Effective Date Special Instructions 1. Fill out Sections A, B, C. 2. Define each authorization carefully. Mus. dollar limitation. Example: "Check Requirements of the content of	bà		
OTHERWISE SPECIFIED, FOR ONLY INVOICE A SECTION C - DEPARTMENT MANAGER'S APPROVAL Department or Function Effective Date Special Instructions 1. Fill out Sections A, B, C, 2. Define each authorization carefully. Mus.	bâ		
Department or Function Effective Date Special Instructions 1. Fill out Sections A, B, C. 2. Define each authorization carefully. Mus. dollar limitation. Example: "Check Requirements of the content of	bö		
Department or Function Effective Date Special Instructions 1. Fill out Sections A, B, C. 2. Define each authorization carefully. Mus. dollar limitation. Example: "Check Requirements of the content of	bà		
Department or Function Effective Date Special Instructions 1. Fill out Sections A, B, C. 2. Define each authorization carefully. Mus. dollar limitation. Example: "Check Requirements of the content of	ÖÖ		
Department or Function Effective Date Special Instructions 1. Fill out Sections A, B, C. 2. Define each authorization carefully. Mus. dollar limitation. Example: "Check Requirements of the content of	bà		
Department or Function Effective Date Special Instructions 1. Fill out Sections A, B, C. 2. Define each authorization carefully. Mus. dollar limitation. Example: "Check Requirements of the content of	bôc		
Department or Function Effective Date Special Instructions 1. Fill out Sections A, B, C. 2. Define each authorization carefully. Mus. dollar limitation. Example: "Check Requirements of the content of	bà		
Department or Function Effective Date Special Instructions 1. Fill out Sections A, B, C. 2. Define each authorization carefully. Mus. dollar limitation. Example: "Check Requirements of the content of	bôc		
Department or Function Effective Date Special Instructions 1. Fill out Sections A, B, C. 2. Define each authorization carefully. Mus. dollar limitation. Example: "Check Requirements of the content of	DI IIE O		
Department or Function Effective Date Special Instructions 1. Fill out Sections A, B, C. 2. Define each authorization carefully. Mus. dollar limitation. Example: "Check Requirements of the content of	BLUE C		
Department or Function Effective Date Special Instructions 1. Fill out Sections A, B, C. 2. Define each authorization carefully. Mus. dollar limitation. Example: "Check Requirements of the content of	BLUE CI HEALTH		

NEWS RELEASE

NEWS RELEASE



BAY AREA RAPID TRANSIT DISTRICT 800 Madison Street Oakland, California 94607 Telephone 465-4100

G. L. MCDONALD PUBLIC RELATIONS

SYSTEM SEAL



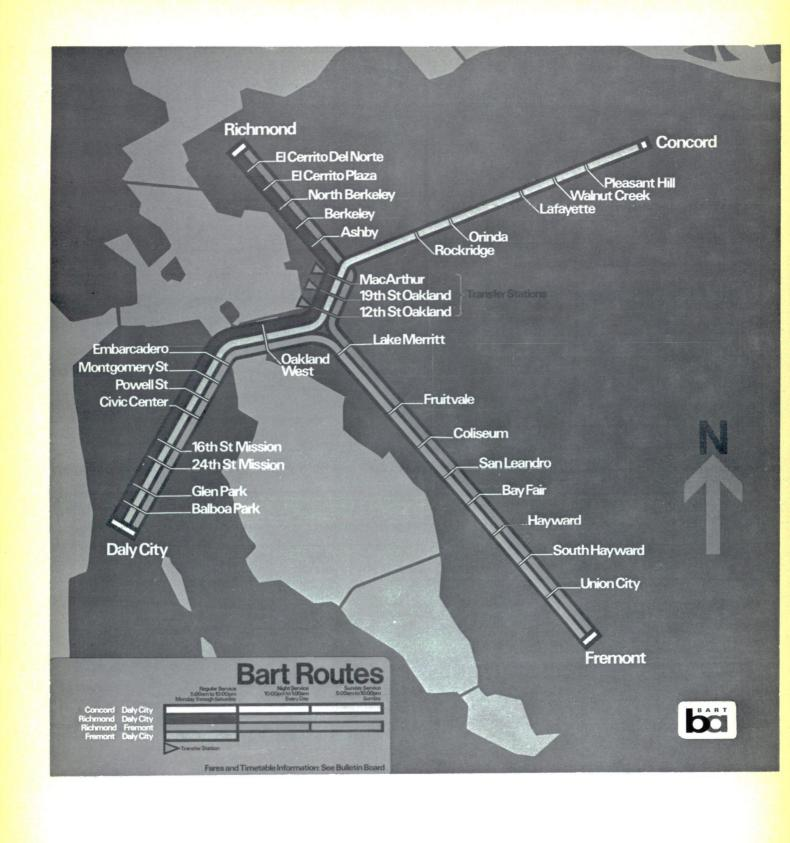
POSTER AND MAP APPLICATION OF SYMBOL

The symbol should be used as shown on maps and posters. Exact location is not specified because of the variation of formats, but the symbol should be isolated from any other graphic elements and should stand by itself.

- #1 Preferred location
- #2 Alternate location

	_
2	1

MAP APPLICATION



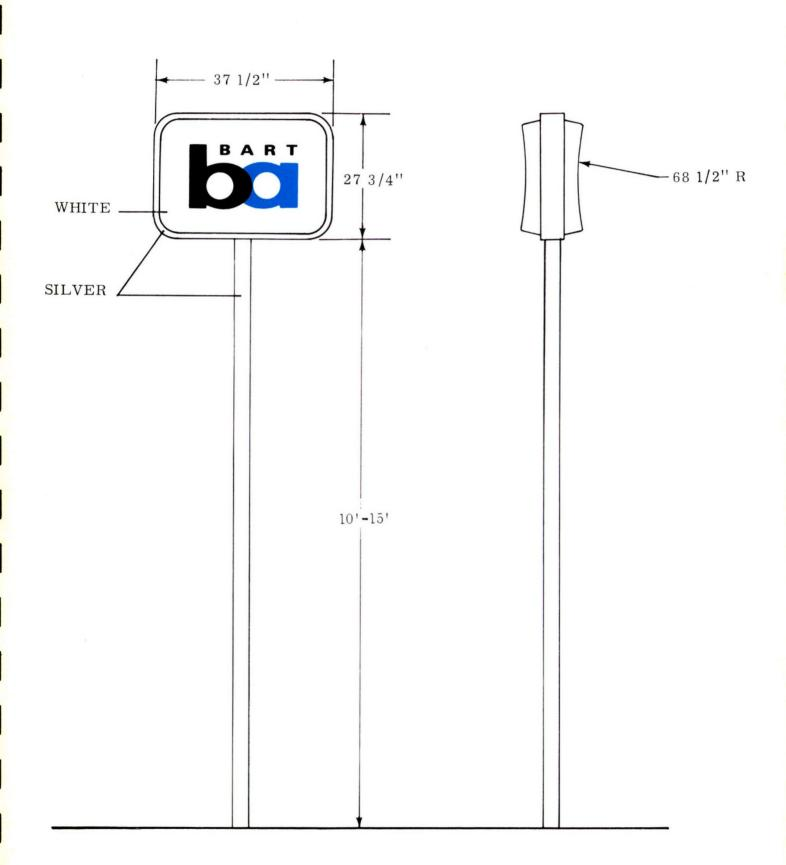
SIGNAGE

The following pages illustrate the approved sign styles for the system symbol.

The purpose of these signs is to identify and guide the passenger to the BART station.

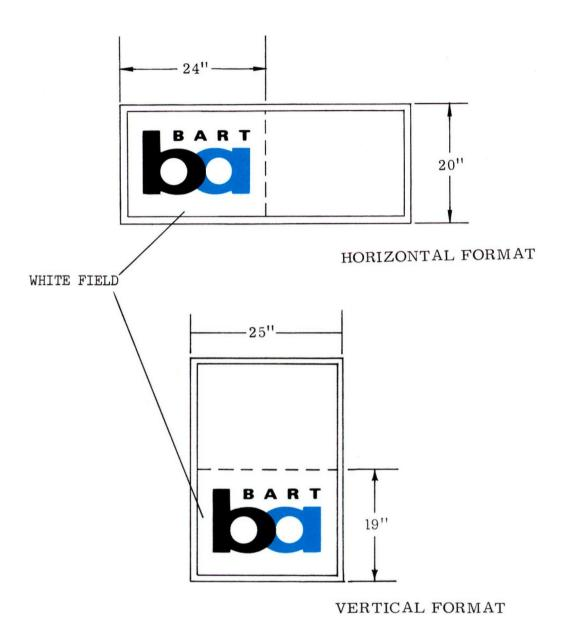
STATION IDENTIFICATION SIGN (MINOR)

The minor sign is designed to be used to define and identify station entrances to passengers in the immediate vicinity.



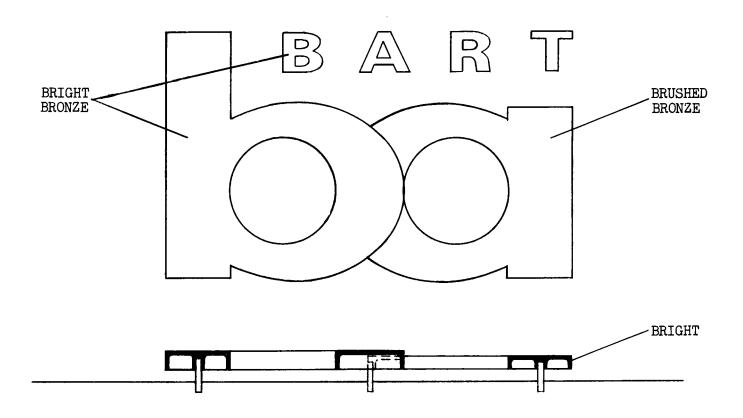
STATION IDENTIFICATION (COMBINED USE)

When the symbol is used in conjunction with another symbol or message on a sign not illustrated in this manual it should have its own field or background of white as illustrated.



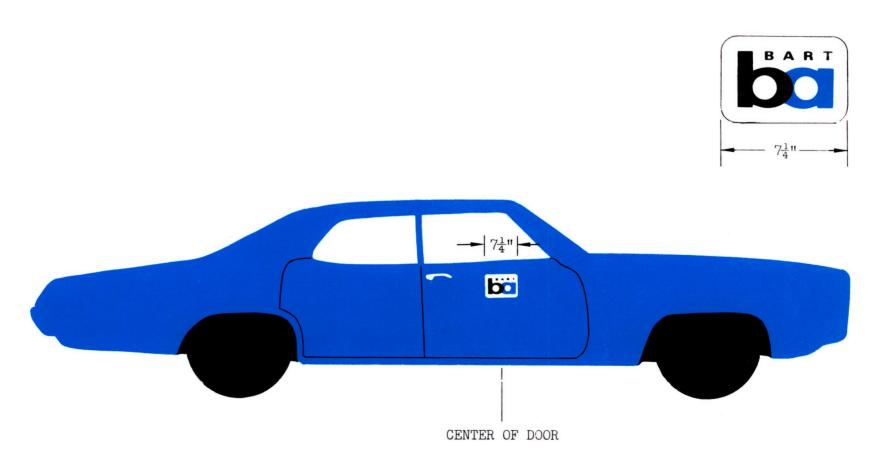
BUILDING PLAQUE


The building identification plaque is designed to be used as required to identify the buildings other than stations related to the system.

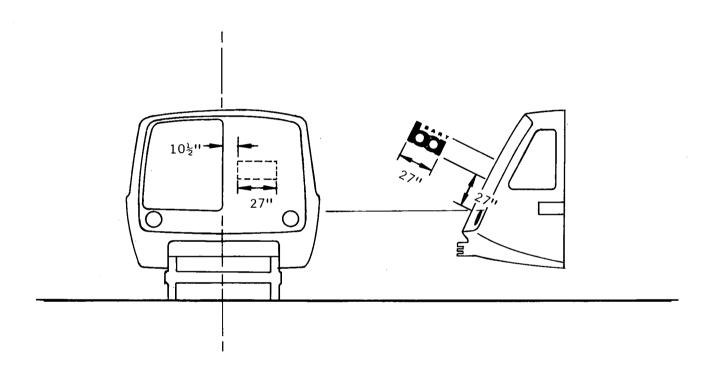


VEHICLE IDENTIFICATION

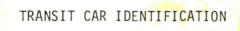
The symbol should be used as shown on vehicles, centered on the door panel, approximately 3" below the window.



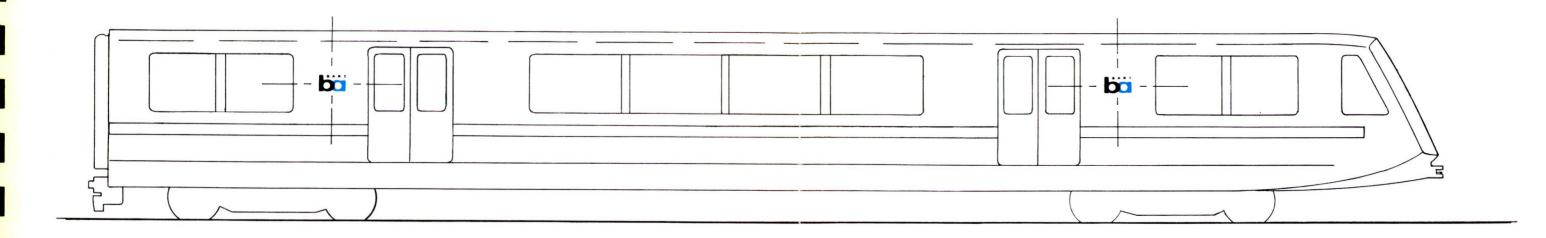




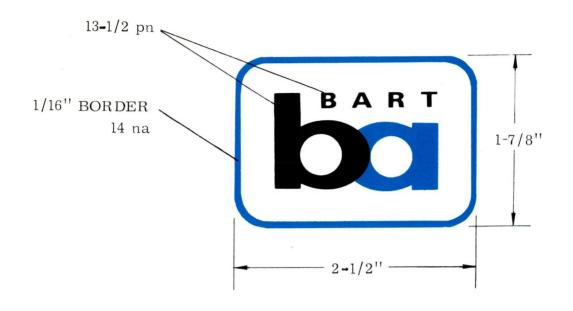
TRANSIT CAR IDENTIFICATION







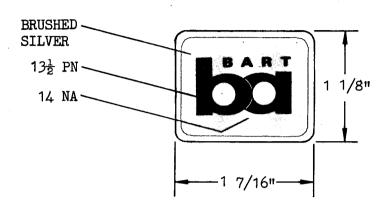
UNIFORM IDENTIFICATION PATCH	



LOCATION:

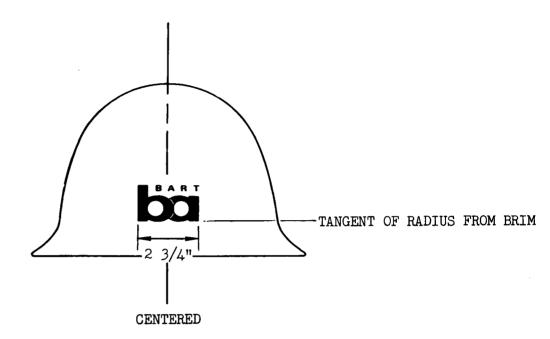
1/4" ABOVE & CENTERED ON THE LEFT BREAST POCKET

IDENTIFICATION BADGE





HARD HAT IDENTIFICATION



Bay Area Rapid Transit—BART

