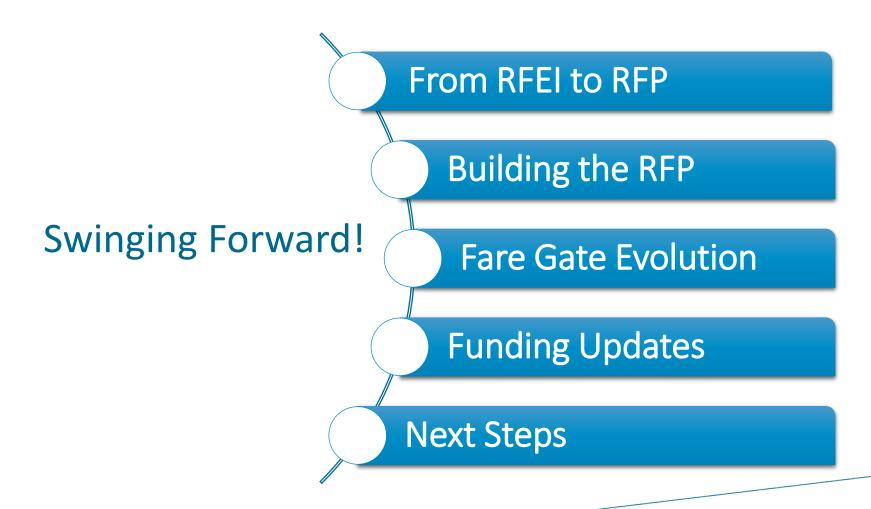
# Next Generation Fare Gates Update

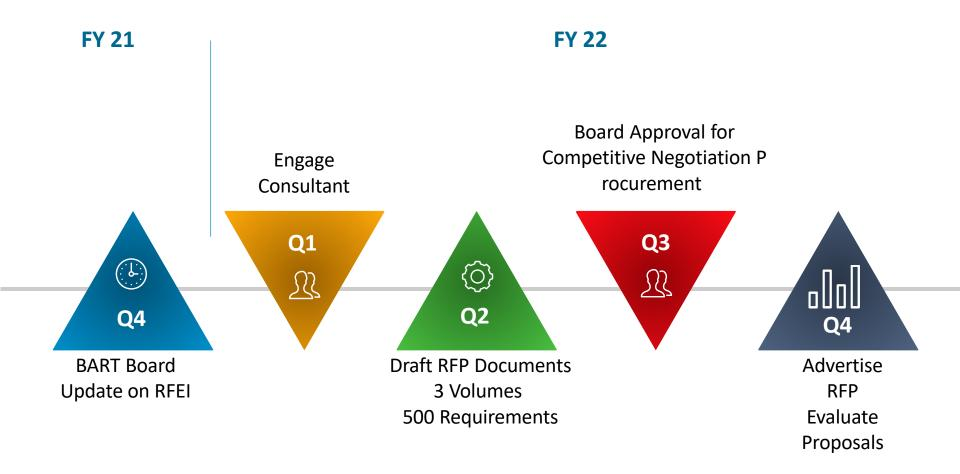


## Agenda



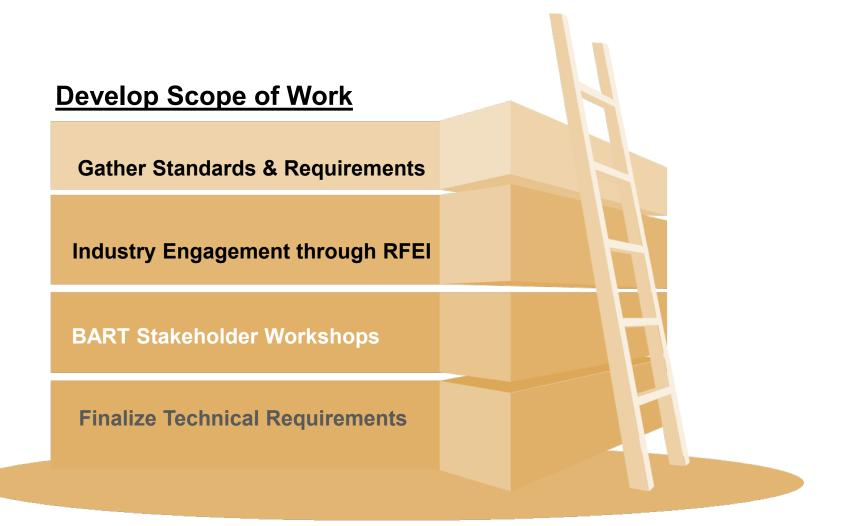


#### **Evolution of the RFP**





## **RFP Workshops**





## **RFP Building Blocks**

#### **Determine Procurement Strategy**

Determine Contract Type
- Competitive

Determine Contract Approach - RFP

Develop Bid Strategy – Phases with Options

Determine DBE & SBE Goals

#### **Identify Risk & Liability Coverage**

Insurance & Bond Requirements

General Conditions for Procurement

Supplemental Conditions



#### **BART's Commitment to DBEs**

- Reviewed scope of work to identify opportunities for working with DBEs
- Identify appropriate North American Industry Classification System (NAICS) codes for contracting plan
- Outreach

Evaluate > 200 NAICS Codes





#### The RFP

Volume

- Invitation to proposer
- Evaluation criteria
- Supplementary conditions

**2**Volume

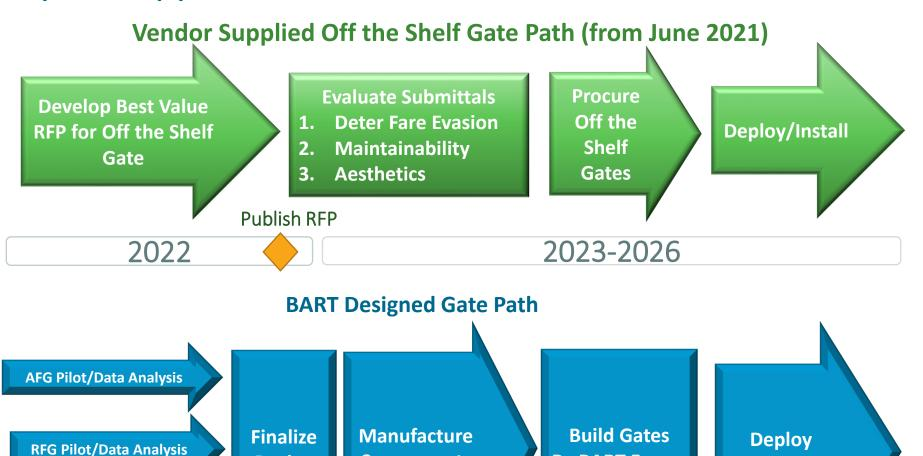
- Scope of Work
- Technical Specifications

3 Volume

- Exhibits
- Reference documents
- Drawings



### Hybrid Approach



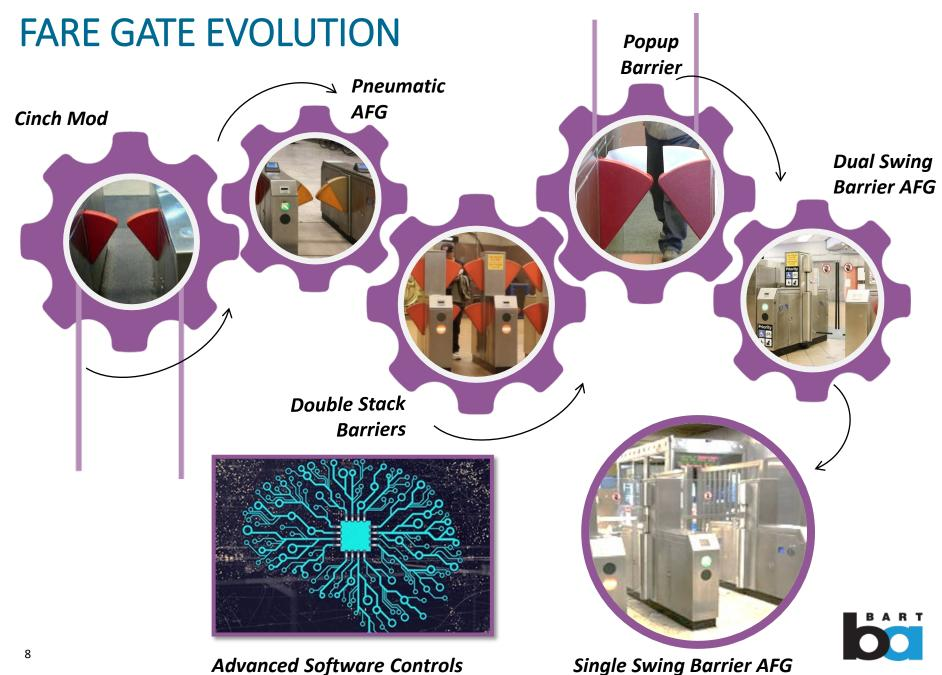
**Components** 

Design

**By BART Forces** 

Install

**Array Pilot/Data Analysis** 




### **Leaf Evolution**





# Lock Evolution Original Bolt Lock





**New Lock** 

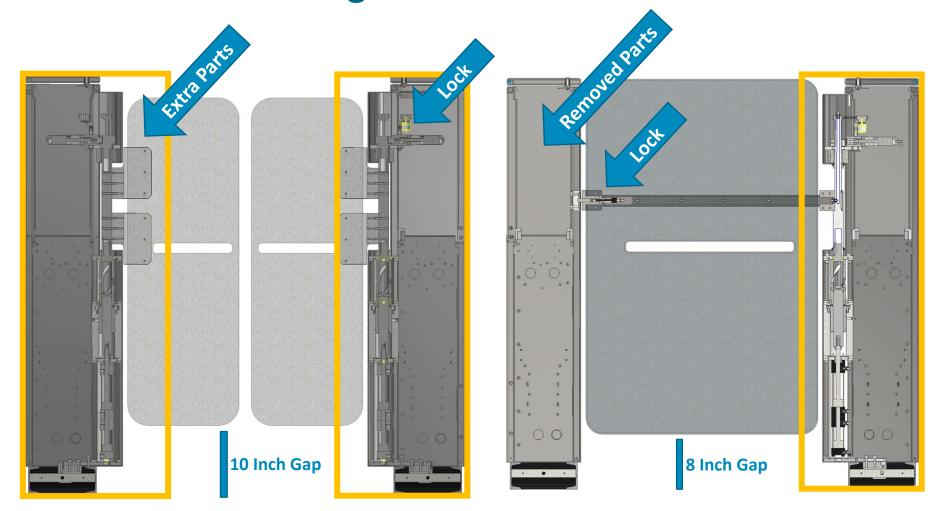


#### **Innovative Leaf Lock**





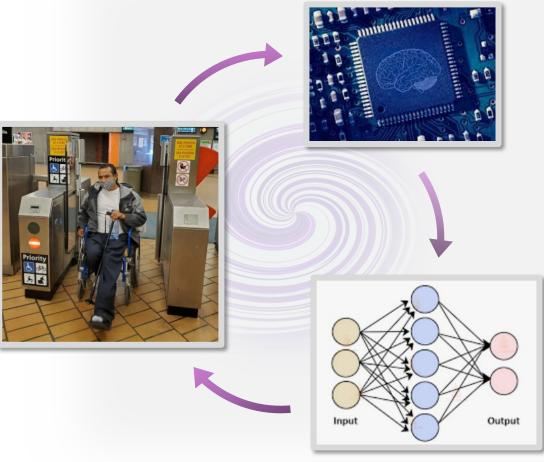
## Double Barrier to Single Barrier Evolution





#### **Software Evolution**

## Faregate Controller



#### **Neural Network**

# Fare Gate Software Optimized:

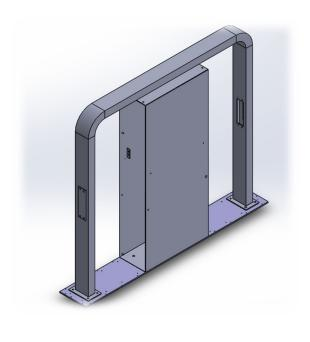
- Soft Landing
- Barrier Positioning
- Increased Barrier Speed



#### **Console Mate Evolution**



**Modified Vendor Dummy Console** 



**Internal Console Mate** 

**Combatted Supply Chain Issue and Saved Money!!!** 



### Paper Ticket to Clipper





## **No Ticket = Thinner Console**

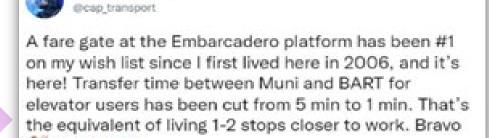


#### New Embarcadero Fare Gate

Speeds Up Transfer to Muni

Improves Accessibility

Reduces Fare Evasion



Chris Pangilinan





#### Platform Elevator Enclosure Accessible Gates












#### **Concourse Accessible Gates**



**CONCORD (Completed Oct 2020)** 



**ROCKRIDGE ARRAY 1 (Completed Aug 2021)** 



COLISEUM (Completed Aug 2020)



#### Fare Gates Completed and Planned



## Completed Enclosure and Elevator AFG Installation

- Coliseum
- Concord
- Montgomery
- Bay Fair
- Balboa Park
- Embarcadero



#### **Completed Array Retrofit**

Rockridge - Array #1

#### **Full Hardened Testing**

Rockridge



## Planned Enclosure and Elevator AFG Installation

- El Cerrito
- Rockridge
- Walnut Creek
- North Berkeley
- Civic Center
- Orinda
- Powell

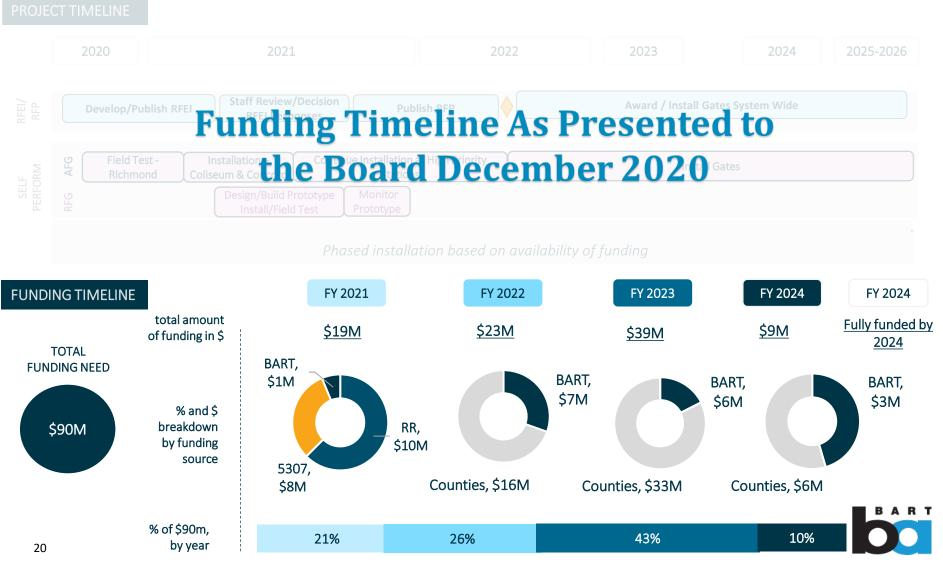


# Funding



### **Funding Forecast**

# \_\_\_\_



## **Target Funding Plan**

#### **Next Generation Fare Gates Systemwide = \$90M**

County/Segment	Total # of Fare Gates	% of Total	Total Cost (\$M)	Estimated County Contribution (\$M)	Estimated BART Contribution (\$M)
Alameda	277	39%	34.9	19.6	15.3
Contra Costa	117	16%	14.7	7.4	7.4
San Francisco (incl. SFO)	199	28%	25.0	12.5	12.5
San Mateo	82	11%	10.3	10.3	-
Santa Clara	40	6%	5.0	5.0	-
Total	715		\$ 90.0	\$ 54.8	\$ 35.2



## Secured Funding – \$47.2 million

#### **BART**

Source	Amount (\$M)	Notes
FTA Section 5307/5337	18.0	MTC - administered TCP Program
FY22 Federal Appropriations Earmark	2.0	Member Request Senator Feinstein
Affordable Housing & Sustainable Communities	4.5	Awarded February 2022
Measure RR	10.0	Access Program Funds
Capital Allocations/Other Grants	7.2	Future Year Funds
Total	41.7	

#### County

Source	Amount (\$M)	Notes
Subregional Transportation Mitigation Program	0.5	WCCTAC-Administered Program
Santa Clara VTA	5.0	SVRT O&M Agreement
Total	5.5	

- Funding ahead of schedule had forecast to secure \$42M by end of FY22
- Since prior update, secured:
  - \$2M earmark in FY22 Federal Appropriations bill
  - \$4.5M across four AHSC grants



### Pending Funding – \$13.4M

#### **Pending - Notice of Award/Approval Pending**

Source	Amount (\$M)	Notes
State Transportation Improvement Program	2.0	Pending CTC approval March 16-17
FY23 State Budget Request	7.9	4 Member Budget Requests submitted March
CCTA Measure J	3.5	Pending CCTA approval
Total	13.4	

- Submitted NGFG for additional funding opportunities, including:
  - \$2M STIP funds for Contra Costa County
  - \$7.9M across four FY23 State Budget requests to State Legislative Members
  - \$3.5M CCTA Measure J funds
- Will continue to pursue funding opportunities as they arise



## Planned & Identified Sources – \$43.8M

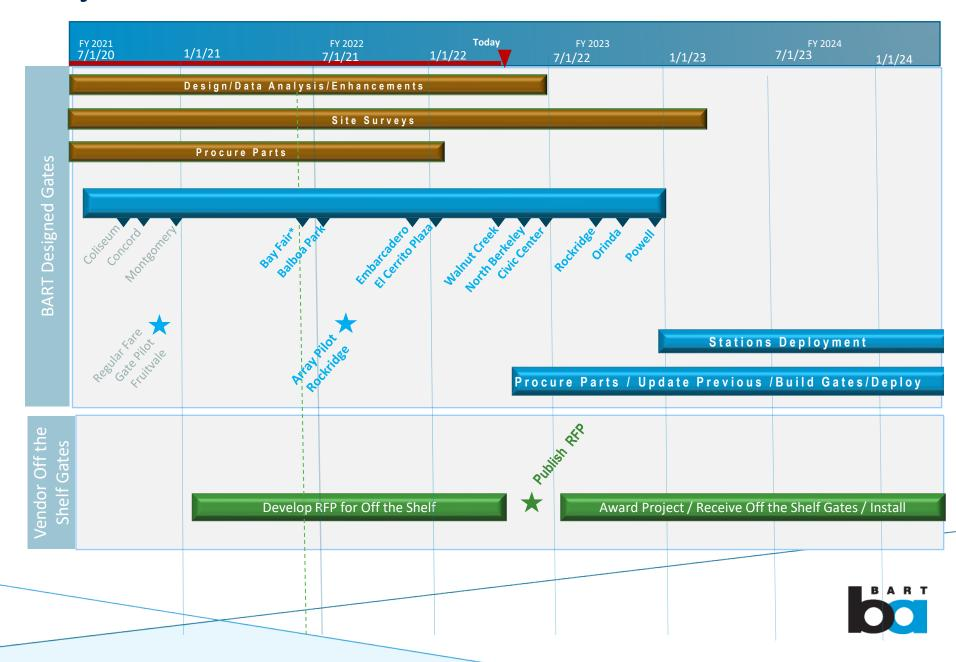
#### **BART District Counties**

Source	Amount (\$M)	Notes
Alameda County		
Measure BB	19.6	Subject to ACTC Approval
Total - Alameda County	19.6	
Contra Costa County		
OBAG3/Future Sales Tax Measure	1.4	Subject to CCTA approval
Total - Contra Costa County	1.4	
San Francisco County		
New Transportation Sales Tax Measure	12.5	SFCTA Bd approved Exp Plan 3/8; 11/22 ballot
Total - San Francisco County	12.5	
Total - Three BART District Counties	33.5	
San Mateo Cunty - Measure W	10.3	Call for projects deferred to time TBD
Total - San Mateo County	10.3	
Total Counties	43.8	

 Discussions continuing to advance with three BART county CTAs regarding balance of funding for county share



#### Project 2 Year Look Ahead



## Thank You!











# Thank you

